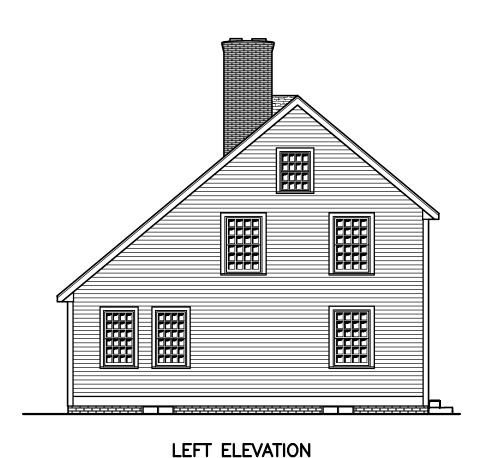


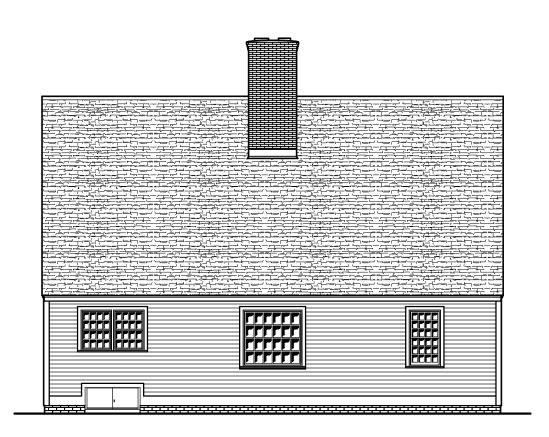
RIGHT ELEVATION



COPYRIGHT NOTICE.

THE PURCHASER / OWNER ACKNOWLEDGES THAT THE PLANS, SPECIFICATIONS, DESIGNS AND DRAWINGS OF COUNTRY CARPENTERS INCORPORATED, ARE NOT TO BE USED BY ANY PERSONS OTHER THAN THE PURCHASER / OWNER AND THAT SUCH DOCUMENTS ARE PROTECTED BY THE COPYRIGHT LAWS OF THE UNITED STATES. THESE DOCUMENTS ARE NOT TO BE COPIED OR TRANSFERRED AND ANY VIOLATION OF THIS COPYRIGHT WILL BE PROSECUTED TO THE FULL EXTENT OF THE LAW.


THIS PLAN IS LIMITED TO THE CONSTRUCTION OF THE ONE BUILDING PURCHASE FROM COUNTRY CARPENTERS INCORPORATED.



REAR ELEVATION



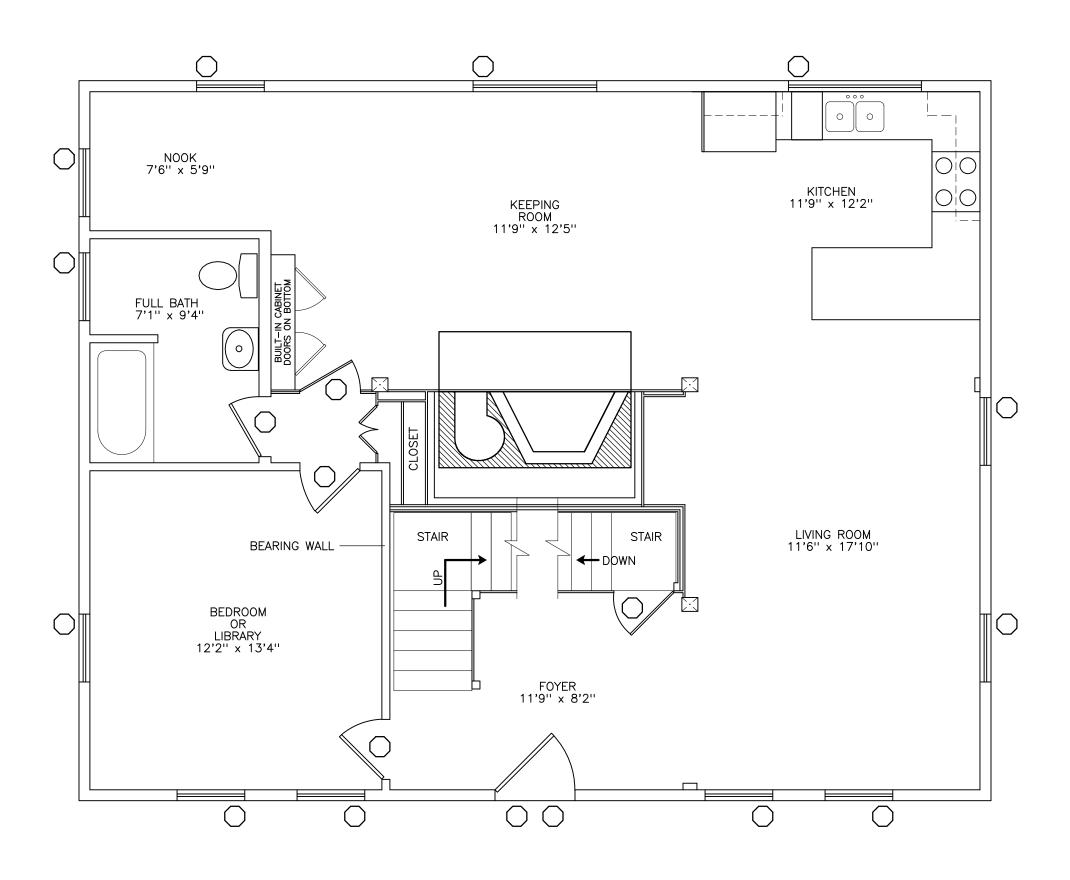
FRONT ELEVATION



PRELIMINARY ELEVATIONS

SCALE: 1/8'' = 1'0''

WINDOW & DOOR SCHEDULE - 1ST FLOOR									
MARKER A	QUANTITY	DESCRIPTION DOUBLE HUNG 12/12 LOW-E	ROUGH (WIDTH	OPENING HEIGHT	MANUFACTURER				
B C D		DOUBLE HUNG 12/12 LOW-E CASEMENT LOW-E DOUBLE HUNG 8/8 LOW-E							
E F		CASEMENT LOW-E DOUBLE HUNG STUDIO LOW-E							
G H		DOUBLE HUNG 8/12 LOW-E TRANSOM CUSTOM DOOR			COUNTRY CARPENTERS COUNTRY CARPENTERS				
J K		9-LIGHT/2-PANEL LOW-E INT. 4-PANEL WOOD DOOR			COUNTRY CARPENTERS				
M N		INT. 4—PANEL WOOD DOOR INT. BATTEN DOOR 32'' INT. BATTEN DOOR 30''			COUNTRY CARPENTERS COUNTRY CARPENTERS COUNTRY CARPENTERS				
		5 2 3 3 1 3 3							



COPYRIGHT NOTICE.

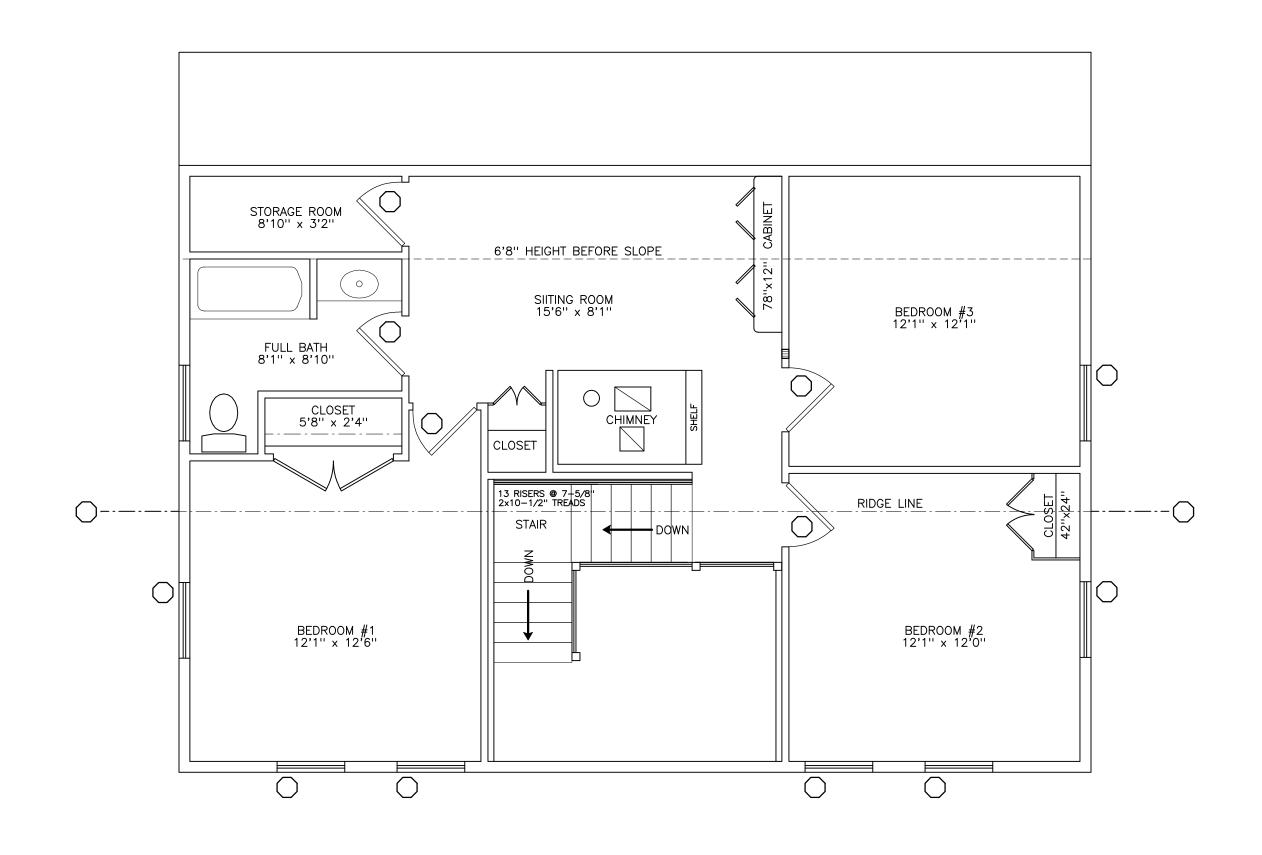
THE PURCHASER / OWNER ACKNOWLEDGES THAT THE PLANS, SPECIFICATIONS, DESIGNS AND DRAWINGS OF COUNTRY CARPENTERS INCORPORATED, ARE NOT TO BE USED BY ANY PERSONS OTHER THAN THE PURCHASER / OWNER AND THAT SUCH DOCUMENTS ARE PROTECTED BY THE COPYRIGHT LAWS OF THE UNITED STATES. THESE DOCUMENTS ARE NOT TO BE COPIED OR TRANSFERRED AND ANY VIOLATION OF THIS COPYRIGHT WILL BE PROSECUTED TO THE FULL EXTENT OF THE LAW.

THIS PLAN IS LIMITED TO THE CONSTRUCTION OF THE ONE BUILDING PURCHASE FROM COUNTRY CARPENTERS INCORPORATED.

FIRST FLOOR PLAN

SCALE: 1/4'' = 1'0''

WINDOW & DOOR SCHEDULE — 1ST FLOOR									
				ROUGH OPENING					
MARKER	QUANTITY	DESCRIPTION	WIDTH	HEIGHT	MANUFACTURER				
Α		DOUBLE HUNG 12/12 LOW-E							
В		DOUBLE HUNG 12/12 LOW-E							
С		CASEMENT LOW-E							
D		DOUBLE HUNG 8/8 LOW-E							
E		CASEMENT LOW-E							
F		DOUBLE HUNG STUDIO LOW-E							
G		DOUBLE HUNG 8/12 LOW-E							
Н		TRANSOM			COUNTRY CARPENTERS				
		CUSTOM DOOR			COUNTRY CARPENTERS				
J		9-LIGHT/2-PANEL LOW-E							
K		INT. 4-PANEL WOOD DOOR			COUNTRY CARPENTERS				
L		INT. 4-PANEL WOOD DOOR			COUNTRY CARPENTERS				
М		INT. BATTEN DOOR 32"			COUNTRY CARPENTERS				
N		INT. BATTEN DOOR 30"			COUNTRY CARPENTERS				



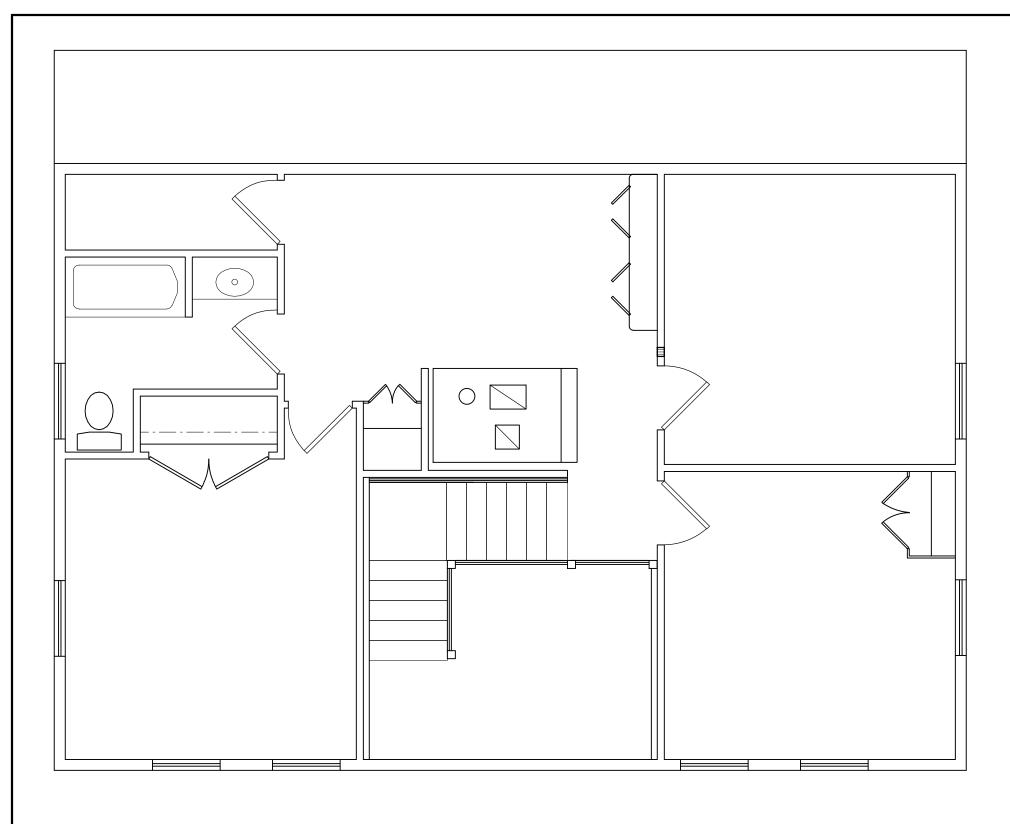
COPYRIGHT NOTICE.

THE PURCHASER / OWNER ACKNOWLEDGES THAT THE PLANS, SPECIFICATIONS, DESIGNS AND DRAWINGS OF COUNTRY CARPENTERS INCORPORATED, ARE NOT TO BE USED BY ANY PERSONS OTHER THAN THE PURCHASER / OWNER AND THAT SUCH DOCUMENTS ARE PROTECTED BY THE COPYRIGHT LAWS OF THE UNITED STATES. THESE DOCUMENTS ARE NOT TO BE COPIED OR TRANSFERRED AND ANY VIOLATION OF THIS COPYRIGHT WILL BE PROSECUTED TO THE FULL EXTENT OF THE LAW.

THIS PLAN IS LIMITED TO THE CONSTRUCTION OF THE ONE BUILDING PURCHASE FROM COUNTRY CARPENTERS INCORPORATED.

SECOND FLOOR PLAN

SCALE: 1/4" = 1'0"



INTERIOR TRIM & HARDWARE LEGEND DESCRIPTION SYMBOL WAINSCOTING OUTSIDE CORNER TRIM -----CHAIR RAIL VERTICAL HAND PLANED BEAD BOARD = 24" BEAN STRAP HINGE SH BEAN THUMB LATCH TBL BEAN PULL BP 36" FIREPLACE CRANE CRANE TRAMMEL CT 4" "S" HOOK 4S BEEHIVE OVEN DOOR BHD BUTTERFLY HINGE BH 7" "HL" HINGE 4" "HL" HINGE 4L 7" "H" HINGE 7H 4" "H" HINGE 4H ENTRY BEAN LATCH WITH DEAD BOLT BE ENTRY LEVER LATCH WITH DEAD BOLT BLE WOODEN KNOBS WK TURN BUTTONS TB 4 PANEL DOOR 4P BOARD & BATTEN DOOR BB

INTERIOR TRIM & HARDWARE DETAILS

SCALE: 1/4" = 1'0"

COPYRIGHT NOTICE.

THE PURCHASER / OWNER ACKNOWLEDGES THAT THE PLANS, SPECIFICATIONS, DESIGNS AND DRAWINGS OF COUNTRY CARPENTERS INCORPORATED, ARE NOT TO BE USED BY ANY PERSONS OTHER THAN THE PURCHASER / OWNER AND THAT SUCH DOCUMENTS ARE PROTECTED BY THE COPYRIGHT LAWS OF THE UNITED STATES. THESE DOCUMENTS ARE NOT TO BE COPIED OR TRANSFERRED AND ANY VIOLATION OF THIS COPYRIGHT WILL BE PROSECUTED TO THE FULL EXTENT OF THE LAW.

THIS PLAN IS LIMITED TO THE CONSTRUCTION OF THE ONE BUILDING PURCHASE FROM COUNTRY CARPENTERS INCORPORATED.

